

WITH ONLINE PRACTICE

Christina Latham-Koenig Clive Oxenden Jerry Lambert





#### **ONLINE PRACTICE**

Important: Keep this card safe. Before you use your code, speak to your teacher.

#### How to access English File Online Practice

• Go to: englishfileonline.com

Choose **Register** to create your Oxford ID.

Registered before? Sign in with your Oxford ID and choose **Add a level**.

S Follow the instructions. Enter your access code.

You can only use your code once.

Need help? Email Customer Support at eltsupport@oup.com

Your access code

OXFORD UNIVERSITY PRESS



Contents

		GRAMMAR	VOCABULARY	PRONUNCIATION
1				
6	A cappuccino, please	verb be (singular): I and you	numbers 0–10, days of the week, saying goodbye	/h/, /aɪ/, and /iː/
8	B World music	verb be (singular): he, she, it	countries	/1/, /əʊ/, /s/, and /ʃ/
10	Practical English Episode 1	checking into a hotel, booking a tab	ole v the classroom P	the alphabet
2				
12	A Are you on holiday?	verb be (plural): we, you, they	nationalities	/dʒ/, /tʃ/, and /ʃ/
14	B That's my bus!	Wh- and How questions with be	phone numbers, numbers 11–100	understanding numbers
16	Revise and Check 1&2			
3				
18	A Where are my keys?	singular and plural nouns, a / an	small things	/z/ and /s/, plural endings
20	B Souvenirs	this / that / these / those	souvenirs	/ð/, sentence rhythm
22	Practical English Episode 2	understanding prices, buying lunch	P /Uə/, /s/, and /k/	
4				
24	A Meet the family	possessive adjectives, possessive 's	people and family	/ʌ/, /æ/, and /ə/
26	<b>B</b> The perfect car	adjectives	colours and common adjectives	/ɑː/ and /ɔː/, linking
28	Revise and Check 3&4			
5				
30	A A big breakfast?	present simple + and -: I, you, we, they	food and drink	/dʒ/ and /g/
32	<b>B</b> A very long flight	present simple ?: I, you, we, they	common verb phrases 1	/w/ and /v/, sentence rhythm and linking
34	Practical English Episode 3	telling the time v the time, sayir	ng how you feel   P /ɒ/, silen	nt consonants
6				
36	A A school reunion	present simple: <i>he, she, i</i> t	jobs and places of work	third person <i>-es,</i> sentence rhythm
38	<b>B</b> Good morning, goodnight	adverbs of frequency	a typical day	/j/ and /juː/, sentence rhythm
40	Revise and Check 5&6			

		GRAMMAR	VOCABULARY	PRONUNCIATION
7				
42	A Have a nice weekend!	word order in questions: <i>be</i> common verb phras and present simple free time		/w/, /h/, /eə/, and /au/
44	<b>B</b> Lights, camera, action!	imperatives, object pronouns: <i>me, him</i> , etc.	kinds of films	sentence rhythm
46	Practical English Episode 4	saying the date, talking on the p	hone v months, ordinal nur	mbers P /0/
8				
48	A Can I park here?	can / can't	more verb phrases	<i>can / can't</i> : /ə/, /æ/, and /ɑː/, sentence rhythm
50	B I♥ cooking	like / love / hate + verb + -ing	activities	/ʊ/, /uː/, and /ŋ/, sentence rhythm
52	Revise and Check 7&8			
9				
54	A Everything's fine!	present continuous	common verb phrases 2: travelling	sentence rhythm
56	<b>B</b> Working undercover	present continuous or present simple?	clothes	/31/, other vowel sounds
58	Practical English Episode 5	inviting and offering <b>P</b> sente	nce rhythm	
10				
60	A A room with a view	there's a / there are some	hotels, in, on, under	/Iə/ and /eə/
62	B Where were you?	past simple: <i>be</i>	in, on, at	<i>was</i> and <i>were</i> , sentence rhythm
64	Revise and Check 9&10			
11			and the second se	
66	A A new life in the USA	past simple: regular verbs	regular verbs	regular past simple endings
68	B How was your day?	past simple irregular verbs: get, go, have, do	verb phrases with get, go, have, do	sentence rhythm
70	Practical English Episode 6	asking for and giving directions P sentence rhythm and polite in	v prepositions of place tonation	
12				
72	A Strangers on a train	past simple: regular and irregular verbs	regular and irregular verbs	irregular verbs
74	<b>B</b> Revise the past	past simple revision	revision of past verb forms	revision of vowel sounds
76	Revise and Check 11&12			

#### 78 Communication

- 92 Grammar Bank
- 116 Vocabulary Bank
- 131 Words and phrases to learn
- 133 Regular and irregular verbs
- 134 Sound Bank

86 Writing88 Listening

## **Course overview**

# English File

Welcome to **English File fourth edition**. This is how to use the Student's Book, Online Practice, and the Workbook in and out of class.



## **Student's Book**

O Go online to revis

English File

Ì

All the language and skills you need to improve your English, with Grammar, Vocabulary, Pronunciation, and skills work in every File. Also available as an eBook.

OXFORD

Online Practice Access Card

1

Use your Student's Book in class with your teacher.

## Workbook

Grammar, Vocabulary, and Pronunciation practice for every lesson.

Use your Workbook for homework or for self-study to practise language and to check your progress.

Go to englishfileonline.com and use the code on your Access Card to log into the Online Practice.

#### LOOK AGAIN

- Review the language from every lesson.
- Watch the videos and listen to all the class audio as many times as you like.

#### PRACTICE

- Improve your skills with extra Reading, Writing, Listening, and Speaking practice.
- Use the interactive video to practise Practical English.

#### **CHECK YOUR PROGRESS**

- • Test yourself on the language from the File and get instant feedback.
  - Try an extra Challenge.

#### SOUND BANK

• Use the Sound Bank videos to practise and improve your pronunciation of English sounds.

### **Online Practice**

**ACTIVITIES** 

ONLIN

.....

**AUDIO** 

English File

VIDEO

RESOURCES

Look again at Student's Book language you want to review or that you missed in class, do extra *Practice* activities, and Check your progress on what you've learnt so far.

Use the Online Practice to learn outside the classroom and get instant feedback on your progress.

## englishfileonline.com

5

# A cappuccino, please

G verb be (singular): I and you V numbers 0–10, days of the week, saying goodbye P  $/h/_{,/al/,}$  and /i:/

#### 1 **LISTENING & SPEAKING**

1.2 Read and listen. а



A cappuccino, please. Barista 1 What's your name? Helen Helen. Barista 1 Ellen? No, Helen. Helen Barista 1 Helen. OK.



No, I'm not. I'm Helen. Helen Barista 2 Sorry. Helen? Your cappuccino. Helen Thanks.



Hello, I'm Tom. Nice to

meet you.

Hi, I'm

Helen.





Yes! Nice to meet you. Nice to meet you. Just a minute.

- b 1.3 Listen and repeat the conversations.
- In pairs, practise the conversations. С
- **GRAMMAR** verb be (singular): I and you 2
- Write I or You in photos 1 and 2. а
- G p.92 Grammar Bank 1A b
- 1.6 Listen and say the contractions. С
  - 1 )) I am (I'm



Barista 1 OK. What's your name? Tom. Tom Barista 1 Dom. A tea. Tom No, I'm Tom, not Dom.





#### 3 VOCABULARY numbers 0–10

a <a>
 a <a>1.7</a>
 Listen and tick (✓) the correct photo.



- b **Op.116 Vocabulary Bank** Numbers Do Part 1.
- c 1.9 Listen and write the numbers.
   7
- d 1.10 Listen and say the next number.
  ) one, two (three

### 4 PRONUNCIATION

/h/, /aɪ/, and /iː/

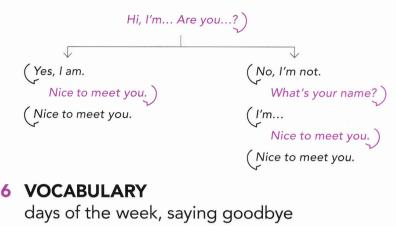
a 1.11 Listen and repeat the words and sounds.

e Harris	house	hi hello Helen
đđ	bike	I'm nice five nine
(*)	tree	meet three tea please

b <1.12 Listen and repeat the sentences.</li>
 Hello, Helen!
 Hi, I'm Mike.
 Three teas, please.

## 5 SPEAKING

Practise with other students.



- a 💿 1.13 Listen and repeat the days of the week.
  - Monday /'mʌndeɪ/ <u>Tues</u>day /'tjuːzdeɪ/ <u>Wednes</u>day /'wenzdeɪ/ <u>Thurs</u>day /'θɜːzdeɪ/ <u>Friday /'fraɪdeɪ/</u> <u>Sa</u>turday /'sætədeɪ/ <u>Sunday /'sʌndeɪ/</u>

Capital letters Monday NOT monday Friday NOT friday

**b** Write the days of the week.

to<u>day</u> = \_\_\_\_\_ to<u>mo</u>rrow = \_\_\_\_\_ the week<u>end</u> = \_\_\_\_\_ and \_\_\_\_\_

- c Cover **a** and say the days from Monday to Sunday. What days are <u>your</u> English classes?
- d 1.14 Listen and repeat.



e Say goodbye.

Bye. See you tomorrow.

## WORDS AND PHRASES TO LEARN 1A

p.131 Listen and repeat the words and phrases.





He's from Where's Brazil. he from?

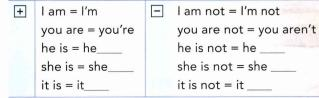
G verb be (singular): he, she, it V countries P /1/, /əu/, /s/, and /ʃ/

#### 1 VOCABULARY countries


- a 💿 1.16 Listen to the music. Where's it from? Write 1–5.
  - China England 1 Spain the United States Turkey
- b 1.17 Listen and check.
- c **Op.117 Vocabulary Bank** Countries and nationalities Do Part 1.
- d **1.19** Listen and repeat the conversation. <u>Copy</u> the <u>rhy</u>thm.
  - A Where are you from?
  - B I'm from Toledo.
  - A Where's Toledo?
  - B It's in Spain.
- e Practise the conversation with <u>your</u> city and country.
- f **Communication** Where is it? **A p.78 B p.82** Ask and answer questions about cities and countries.
- 2 **GRAMMAR** verb be (singular): he, she, it
- a 1.20 Listen to the conversation. Write the countries.
  - A Wow! Caetano Veloso!
  - B Where's he from?
  - A He's from \_\_\_\_
  - B Is Lila Downs from \_\_\_\_\_, too?
  - A No, she isn't. She's from \_\_\_\_\_
  - B Is she good?
  - A Yes, she is. Very good.
- b (1.21 Listen again and repeat.
- c In pairs, practise the conversation.
- d Match the words with the photos.
  - she
  - it
  - he



e Complete the chart for be (singular).



**G** p.92 Grammar Bank 1B



FRIDAY 18 Caetano Veloso SATURDAY 19 Lila Downs

#### ALSO APPEARING Lula Pena Mercedes Peón Gaye Su Akyol Sergio Mendoza Warsaw Village Band Martynas Levickis





f

#### **PRONUNCIATION** /I/, /əʊ/, /s/, and /ʃ/ 3

**1.25** Listen and repeat the words and sounds. а

	fish	it Italy six England
	phone	no don't Poland Mexico know
S.	snake	say seven city nice
J. J.	<mark>sh</mark> ower	she Russia

b **1.26** Listen and repeat the sentences.

Is he from Italy? It's a nice city. I don't know. She's from Russia.

#### **LISTENING & SPEAKING** 4

- **1.27** Listen to the difference between *he* and *she*. а
  - 1 a ls he from Egypt?
- **b** Is she from Egypt?
- 2 a He's from Turkey.
- **b** She's from Turkey.
- 3 a Where's he from?
- **b** Where's she from?
- 4 a He's nice.
- b She's nice
- 5 a Where is he?
- **b** Where is she?
- Practise saying sentences a and b. b
- ③1.28 Listen and tick (✓) the sentence you hear in a. С
- **1.29** Listen and write six sentences or questions. d 1 He's from Egypt.
- Look at the photos. Ask and answer questions with a е partner about the artists or instruments.

Where's he from? ) ( He's from the USA.

Where's she from? ) ( She's from Spain.


Where's it from? ) ( It's from Russia.

- 1.30 Listen and check. f
- Test your partner. Point to a photo and ask a question q with Is he / she / it from ...?

Number two. Is she from Japan? ) ( No, she isn't. She's from China.

## WORDS AND PHRASES TO LEARN 1B

p.131 Listen and repeat the words and phrases.





## Practical English How do you spell it?

checking into a hotel, booking a table V the classroom P the alphabet

#### THE ALPHABET 1

EPISODI

1.32 Listen to the alphabet. Repeat а the letters.



1.33 Listen and repeat the words, b sounds, and letters.

	tree	BCDEGPTV
e	egg	FLMNSX
	train	АНЈК

1.34 Listen to the difference between С the letters.

1	Е	A	7	G	J
2	Ε	T	8	K	Q
3	U	W	9	Μ	N
4	Y	1	10	S	С
5	В	Р	11	D	Т
6	В	V	12	W	V

d (1.35 Listen. Circle the letter you hear in c.

1.36 Look at the photos. How do you say the letters? Listen and check.



f **Communication** Hit the ships A p.78 B p.82 Play a game with numbers and letters.

#### 2 **VOCABULARY** the classroom

1.37 Listen and complete the conversation with the а words from the list.

Book English spell What Student <sup>1</sup> \_\_\_\_'s libro in <sup>2</sup>\_\_\_\_\_? Teacher <sup>3</sup> Student How do you <sup>4</sup>\_\_\_\_\_ it? Teacher B-O-O-K.

#### b **Op.118 Vocabulary Bank** The classroom

- Complete the conversations. С
  - 1 Teacher \_\_\_\_\_\_ your books, please. \_\_\_\_\_ to page 7. \_\_\_\_\_, can you \_\_\_\_\_ that, please? Student Teacher Go to page 7.
  - 2 Student \_\_\_\_\_ me. \_\_\_\_ do you spell 'birthday'? Teacher B-I-R-T-H-D-A-Y.
  - 3 Student I'm late. Teacher That's OK. Sit \_\_\_\_\_, please.
- d 1.40 Listen and check.
  - In pairs, practise the conversations in c.
  - 1.41 Listen and do the actions.
    - 1 )) Stand up.

e

f

#### CHECKING INTO A HOTEL 3

- 1.42 Watch or listen to Rob. Circle a or b. а
  - 1 Rob is from
    - a the UK
    - **b** the USA
  - 2 He's
    - a an artist
    - **b** a journalist
  - 3 He's in Poland
    - a on holiday
    - **b** for work
- b  $\bigcirc$  1.43 Watch or listen and order the sentences.



- 7 W-A-L-K-E-R.
  - My name's Rob Walker. I have a reservation.
- Sorry?
- 1 Hello.
- How do you spell it?
- Walker.
- Sorry, what's your surname?
- Thank you. OK, Mr Walker. You're in room 321.
- Good afternoon.
- W-A-L-K-E-R.
- Thanks.

#### Names

name	Rob Walker
first name	Rob
surname (or last name)	Walker

- 1.44 Watch or listen and repeat the С conversation.
- In pairs, role-play the conversation. Use your name d and surname.

**O** Greetings

Good <u>mor</u>ning » 12.00 Good afternoon 12.00 » 6.00 p.m.

Good evening 6.00 p.m. »

## D BOOKING A TABLE



- а 1.45 Watch or listen to Jenny. Circle a or b.
  - 1 Jenny's from \_\_\_\_\_.
    - a the USA
    - b the UK
  - 2 \_\_\_\_\_ is her birthday.
    - a Today
    - **b** Tomorrow
  - 3 Locanda Verde is a \_\_\_\_\_.
    - a restaurant
    - b club
- b 1.46 Watch or listen and complete the information.

and so L	OCANDA VERDE
	Bookings
Day	
Table fo	people
Time	(o'clock)
Name	Jenny Ziel
ρz	

- In the USA, Z = zee /zit/In the UK, Z = zed / zed /

#### **USEFUL PHRASES** 5

1.47 Watch or listen and repeat the useful phrases.

I have a reservation.	Good morning.
How do you spell it?	How can I help you?
Sorry?	A table for tomorrow, please.
Thank you.	That's right.